Sarix Enhanced 4 and 4P Series Short and Long Bullet Cameras

2 MP

4 MP

6 MP

8 MP

The Sarix Enhanced 4 and 4P Series short and long bullet cameras introduce new analytic capabilities and set an even higher standard for security by simultaneously running multiple analytics. Extract more information and in greater detail to optimize threat detection and response efficiency.



Features



Protect More Things at Once

Leverage Pelco Smart Analytics, powered by Motorola Solutions, to detect human and vehicle events. Enhance capabilities further with advanced features such as crowd thresholds, basic feature identification, vehicle type differentiation, privacy masking¹, person crawling and audio analytics.²

Secured From the Inside Out



The Sarix Enhanced 4 and 4P Series camera ensures high data-security with onboard TPM, Secure Boot, and FIPs-140-2 level 3 compliance. Manufactured in North America, NDAA and TAAcompliant, it's an ideal choice for security-focused businesses and organizations.

Enhanced Clarity and Coverage



Capture crucial details and provide valuable evidence with clearer, sharper footage. Record up to 60 frames per second for fast-moving objects. Ensure optimal security day and night with wider dynamic range, split IR dome and IR Illumination options.

- ¹ Privacy masking to be available post-launch via a firmware upgrade.
- ² Crowd Threshold, Vehicle Subclasses and Facet Metadata capabilities will be dependent on VMS and configuration availability. Audio Analytics is not available on the 4P Series camera.

Elevate Enabled



Enhance your camera management with cloudbased AI intelligence, seamlessly integrating with your existing system. Cut maintenance costs by automating camera checks and receiving notifications for image health or cloud connection changes.

Resilient in Every Condition



Save on maintenance and operational costs with the camera's durability. Handle even more extreme weather conditions with wider operating temperature ranges and IP66, 67, 68 and IK10/11 ratings.³

Increased Compatibility with Pelco Connect



Easily integrate Sarix Enhanced 4 with any thirdparty VMS using ONVIF S, G, T, and M conformance. Genetec and Milestone users have the ability to unlock analytics to their full potential with the introduction of Pelco Connect. This powerful addon provides access to a range of advanced functionalities.

³ Environmental ratings may vary.





Specifications

Image Performa	ance	2.0 MP	4.0 MP	6.0 MP	8.0 MP (4K Ultra HD)
Image Sensor		1/2.8" progressive scan CMOS	1/1.8" progressive scan CMOS		
Max Resolution (H x V) and Aspect Ratio	Primary	(16:9) 1920 x 1080	(16:9) 2688 x 1520, 2560 x 1440, 1920 x 1080 (4:3) 1984 x 1488	(16:9) 3328 x 1872, 3200 x 1800, 2688 x 1520, 2560 x 1440, 1920 x 1080 (4:3) 2880 x 2160, 2304 x 1728, 2048 x 1536	(16:9) 3840 x 2160, 3328 x 1872, 3200 x 1800, 3072 x 1728 (4:3) 2880 x 2160, 2560 x 1920
	Secondary	(16:9) 1920 x 1080*, 1280 x 720, 768 x 432, 640 x 360, 512 x 288	(16:9) 2688 x 1520*, 1920 x 1080, 1280 x 720, 768 x 432, 640 x 360, 512 x 288 (4:3) 1984 x 1488*, 1920 x 1440, 1600 x 1200, 1280 x 960, 768 x 576, 640 x 480, 512 x 384, 384 x 288;	(16:9) 3328 x 1872*, 1920 x 1080, 1280 x 720, 768 x 432, 640 x 360, 512 x 288 (4:3) 2880 x 2160*, 1920 x 1440, 1600 x 1200, 1280 x 960, 768 x 576, 640 x 480, 512 x 384, 384 x 288	(16:9) 3840 x 2160*, 2560 x 1440, 1920 x 1080, 1280 x 720, 768 x 432, 640 x 360, 512 x 288 (4:3) 2880 x 2160*, 2560 x 1920, 2304 x 1728, 1920 x 1440, 1600 x 1200, 1280 x 960, 768 x 576, 640 x 480, 512 x 384
	Tertiary	(16:9) 1280 x 720, 768 x 432, 640 x 360, 512 x 288, 384 x 216	(16:9) 1280 x 720, 768 x 432, 640 x 360, 512 x 288, 384 x 216 (4:3) 1280 x 960, 800 x 600, 640 x 480, 512 x 384, 368 x 264	(16:9) 1280 x 720, 768 x 432, 640 x 360, 512 x 288, 384 x 216 (4:3) 1280 x 960, 768 x 576, 640 x 480, 512 x 384, 384 x 288, 368 x 264	(16:9) 1920 x 1080 1280 x 720, 768 x 432, 640 x 360, 512 x 288, 384 x 216 (4:3) 1920 x 1440, 1600 x 1200, 1280 x 960, 800 x 600, 640 x 480, 512 x 384, 384 x 288, 368 x 264
	Quartenary	(16:9) 640 x 360, 512 x 288	(16:9) 640 x 360, 512 x 288 (4:3) 640 x 480, 512 x 384, 384 x 288	(16:9) 1280 x 720, 768 x 432, 640 x 360, 512 x 288 (4:3) 1280 x 960, 640 x 480, 512 x 384, 384 x 288	(16:9) 1280 x 720, 768 x 432, 640 x 360, 512 x 288 (4:3) 1280 x 960, 640 x 480, 512 x 384, 384 x 288
	WDR Off	Up to 83 dB		·	
Dynamic Range	WDR On (IEC 62676)	Up to 126 dB (dual exposure, 30 fps) Up to 144 dB (triple exposure, 20 fps or less)	Up to 106dB (dual exposure, 30 fps) Up to 136dB (triple exposure, 20 fps or less)	Up to 130dB (dual exposure, 30 fps)	
	WDR On	Up to 130 dB (dual exposure, 30 fps) Up to 150 dB (triple exposure, 20 fps or less)	Up to 120dB (dual exposure, 30 fps) Up to 144dB (triple exposure, 20 fps or less)	Up to 144 dB (dual exposure, 20 fps or less)	
		(50 Hz/60 Hz): 50 fps/6 Mode ² , otherwise 25 fp	60 fps in High Frame Rate ps/30 fps	(50 Hz/60 Hz): 25 fps/30 fp	s
Bandwidth Management Pelco Smart Compre		Pelco Smart Compress	sion technology; Idle scene n	node	
Signal-to-Noise Ratio(SNR) > 50 dB		> 50 dB			

*Only available at half frame rate of the primary stream. ¹ Max Frame Rate of 15 fps when classified object privacy masking is enabled.

² Max Frame Rate of 60 fps is only achievable with High Frame Rate mode enabled. High Frame Rate mode will disable analytics.

	Short Bullet		Long Bullet ²		
Lens and IR Illumination		2.8 - 12 mm	4.4 - 9.3 mm	4.5 - 148.5 mm	6.9 - 214.6 mm
IR Illumination Max power 850 nm LED	· · ·	50 m (164 ft), full tele 30 m (98 ft), full wide	70 m (229 ft), full tele 30 m (131 ft), full wide	170m (558 ft), full tele, 40m (131ft), full wide	
Minimum Illumination	2 MP	With IR: 0 lux in monochrome mode Without IR: 0.003 lux in monochrome mode; 0.01 in color mode	N/A	With IR: 0 lux in monochror monochrome mode; 0.01 l	ne mode Without IR: 0.004 lux in ux in color mode
	4 MP	N/A	With IR: 0 lux in monochrome mode Without IR: 0.003 lux in monochrome mode; 0.008 lux in color mode	With IR: 0 lux in monochror monochrome mode; 0.01 l	ne mode Without IR: 0.004 lux in ux in color mode
	6 MP & 8 MP	N/A	With IR: 0 lux in monochrome mode Without IR: 0.006 lux in monochrome mode; 0.02 lux in color mode	With IR: 0 lux in monochror monochrome mode; 0.03 l	ne mode Without IR: 0.008 lux in ux in color mode
	2 MP	(16:9) 27° - 118°	N/A	(16:9) 3.4° - 61°	
Horizontal Angle of View Based on Aspect Ratio	4 MP	N/A	(16:9) 47° - 111° (4:3) 35° - 78°	(16:9) 2.9° - 62.5° (4:3) 2.2° - 47°	
	6 MP & 8 MP	N/A	(16:9) 47° - 109° (4:3) 35° - 78°	(16:9) 2.9° - 62.5° (4:3) 2.2° - 48°	
	2 MP	(16:9) 15° - 64°	N/A	(16:9) 1.9° - 37°	
Vertical Angle of View Based on Aspect Ratio	4 MP	N/A	(16:9) 26° - 57° (4:3) 26° - 57°	(16:9) 1.6° - 36° (4:3) 1.6° - 36°	
	6 MP & 8 MP	N/A	(16:9) 26° - 57° (4:3) 26° - 57°	(16:9) 1.6° - 36° (4:3) 1.6° - 36°	
Max Aperture		F1.4	F1.3	F1.4	
Control		Remote Zoom and Focus, Autofocus, IR Cut Filter			

¹IR illumination power may be reduced at higher operating temperatures.

 2 Minimum Illumination with IR was measured at F/1.4.

Image Control

inage control		
Image Compression Method	H.264, H.265, Motion JPEG, Pelco Smart Compression	
Streaming	Multi-stream H.264, Multi-stream H.265, Motion JPEG	
Motion Detection	Pixel motion: Selectable sensitivity and threshold. Classified object detection	
Camera Tamper Detection	Yes	
Electronic Shutter Control	Automatic, Manual (1/7.5 to 1/15000 sec)	
Iris Control	Automatic, Open, Closed, P-iris	
Day/Night Control	Automatic, Manual, External	
Flicker Control	60 Hz, 50 Hz	
White Balance	Automatic, Manual	
Backlight Compensation	Adjustable	
Image Rotation	0°, 90°, 180°, 270° including Corridor Mode	
Privacy Zones	Up to 64 zones	

Network	
Network	100BASE-TX for SRXE4, 1000BASE-T for SRXE4P
Cabling	CAT5e
Connector	RJ-45
ONVIF	ONVIF® compliance Profile S, Profile T, Profile M and Profile G (www.onvif.org)
Security	Password protection, HTTPS encryption, digest authentication, WS authentication, user access log, 802.1x port based authentication, FIPS 140-2 L1 (with optional camera license), onboard FIPS 140-2 L3 certified TPM, Secure Boot, Signed and encrypted firmware
Protocols	IPv6, IPv4, HTTP, HTTPS, SOAP, DNS, NTP, RTSP, RTCP, RTP, TCP, UDP, IGMPv3, ICMP, DHCP, Zeroconf, HSTS
Streaming Protocols	RTP/UDP, RTP/UDP multicast, RTP/RTSP/TCP, RTP/RTSP/HTTP/TCP, RTP/RTSP/HTTPS/TCP, HTTP
Device Management Protocols	SNMP v2c, SNMP v3

Peripherals	
USB Port	USB 2.0
Onboard Storage ³	Two microSD/microSDHC/microSDXC slots - video speed class card required. Class V10 or better recommended.

³ Tested maximum capacity is 1.5TB.

Auxiliary I/O	
Audio Compression Method	G.711 PCM 8 kHz, Opus
Audio Input/Output	Line level input and output
External I/O Terminals	1 x Relay In, 1 x Relay Out, 1 x 12 VDC out at 50 mA
Microphone	Built-in microphone for audio analytics, for certain variants, with physical disable switch

Mechanical		Short Bullet	Long Bullet	
Dimensions (LxWxH)		309 mm x 133 mm x 133 mm; 12.16" x 5.23" x 5.23"	407 mm x 137 mm x 138 mm; 16.02" x 5.39" x 5.43"	
Weight	Camera	2.11 kg; 4.65 lbs	2.92 kg; 6.43 lbs	
weight	Wall Plate	0.15 kg; 0.33 lbs		
Body		Polycarbonate and aluminum		
Housing		Backbox Mount		
Finish		High polished plastic injection mold; Powdercoat grey, pantone 427C		
Adjustment Range		Hinge +/- 90°, Rotation +/- 175°		

Electrical		Short Bullet	Long Bullet	
Power Consumpt	ion	25W Max		
Power Source	PoE	IEEE 802.3af Class 3		
Power Source	PoE+	IEEE 802.3at Class 4		
IR Illuminator Behavior	PoE	Above 60 °C (140 °F), IR will be disabled. Between -5 °C (23 °F) and 55 °C (131 °F), IR operates at 30% power. Below -20 °C (-4 °F), IR operates at 10% power. Hysteresis at 5 °C (9 °F).	Above 60 °C (140 °F), IR will be disabled. Between -5 °C (23 °F) and 55 °C (131 °F), IR operates at 30% power. Below -20 °C (-4 °F), IR operates at 10% power. Hysteresis: 5 °C (9 °F).	
	PoE+ or Aux Power	Above 60 °C (140 °F), IR will be disabled. Between 50 °C (122 °F) and 60 °C (140 °F), IR operates at 50% power. Below -20 °C (-4 °F), IR operates at 50% power. Hysteresis at 5 °C (9 °F).	Above 60 °C (140 °F), IR will be disabled. Between 50 °C (122 °F) and 60 °C (140 °F), IR operates at 60% power. Below -20 °C (-4 °F), IR operates at 60% power. Hysteresis: 5 °C (9 °F).	
External Power		12-24 VDC +/-10%		
RTC Backup Battery		3V manganese lithium		
Memory		4GB RAM, 4GB Flash		
Redundant Power		Seamless failover between PoE and Aux and back without interrupt in camera operation (for SRXE4P only)		

Environmental		
Operating Temperature	-50°C to +65°C (-40°F to 149°F)	
Startup Temperature	-40°C to +65°C (-40°F to 149°F)	
Absolute Maximum Temperature	74°C (165°F) per NEMA TS2 (Temp.) para 2.2.7.2 - 2.2.7.7	
Storage Temperature	-10°C to +70°C (14°F to 158°F)	
Humidity	0 - 100% non-condensing	

Certifications			
Certifications/Approvals		UL, cUL, CE, ROHS, RCM, UKCA, NOM, KC, BIS	
Safety Standards		UL 62368-1, CSA 62368-1, IEC/EN 62368-1, IEC 62471	
Environmental Standards/Ratings SRXE4 SRXE4P	SRXE4	IEC 60529 IP66, IP67, IP68 (1.8m depth for 2 hours), NEMA 4X, IEC 60068-2 Shock & Vibration, NEMA TS2 Sec 2.2.7-2.2.9, IK10	
	SRXE4P	IEC 60529 IP66, IP67, IP68 (1.8m depth for 2 hours), IPX9K, NEMA 4X, IEC 60068-2 Shock & Vibration, NEMA TS2 Sec 2.2.7-2.2.9, IK10	
Electromagnetic Emissions Standards		FCC Part 15 Subpart B Class B, ICES-003 Class B, EN 55032 Class B, EN 61000-6-3, EN 61000-3-2, EN 61000-3-3, EN 50121-4, EN 50130-4	
Electromagnetic Immunity Standards		EN 55035, EN 61000-6-1, EN 50121-4, EN 50130-4	
Warranty		Limited 5 Year Warranty ¹	

¹ For more information on the warranty, see Product Warranty Terms.

Analytics Specifications

Supported Analytics Eve Objects in Area	The event is triggered when the selected object type moves into the region of interest.
Objects III Area	
Object Loitering	The event is triggered when the selected object type moves into the region of interest and then stays for an extended amount of time.
Objects Crossing Beam	The event is triggered when the specified number of objects have crossed the directional beam that is configured over the camera's field of view. The beam can be unidirectional or bidirectional.
Object Appears or Enters Area	The event is triggered by each object that enters the region of interest. This event can be used to count objects.
Object Not Present in Area	The event is triggered when no objects are present in the region of interest.
Objects Enter Area	The event is triggered when the specified number of objects have entered the region of interest.
Objects Leave Area	The event is triggered when the specified number of objects have left the region of interest.
Object Stops in Area	The event is triggered when an object moves into a region of interest and then stops moving for the specified threshold time.
Direction Violated	The event is triggered when an object moves in the prohibited direction of travel.
Smart Motion Rule	Events are sent for person (including crawling) and vehicle present, against default unchangeable parameters.
Tamper Detection	The event is triggered when the scene unexpectedly changes.
Crowd Size	This event is triggered when the number of people is exceeded over a configurable duration.
Unusual Crowd Growth	This event is triggered when a crowd size grows unexpectedly.
Unusual Crowd Size	This event is triggered when an unusual crowd size is detected.

Supported Classified Object Types		
Object Types in Outdoor Mode	Vehicle, sub-types: Car, Pickup Truck, Large Truck, Van, Bicycle, Motorcycle, Bus Person	
Object Types in Indoor Mode	Person	

Supported Audio Analytics Events				
lp to 100 meters				
Up to 15 meters				
Up to 15 meters				
Up to 30 meters				
Up to 15 meters				
Up to 15 meters				
Up to 40 meters				
Up to 40 meters				

¹ Optional add-on license required.

² The detection range is influenced by the quality and power of the device used to create the panic alarm.

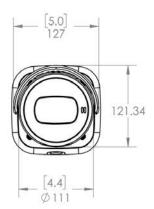
Pelco Elevate Supported Features						
Imade Health	Detects incremental changes in the cameras view, such as position shifts or obstructions. Notifies users through ONVIF conformant events and summarized email reports.					

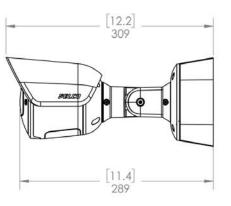
VideoXpert Supported Features					
3.22	Support for video analytic events without vehicle sub-classes.				
3.23 or higher	Support for crowd detection, audio analytics and video analytic events with vehicle sub-classes.				

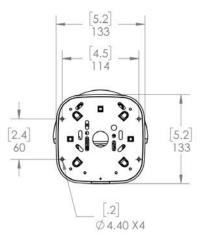
	Pelco Connect Supported Features						
	Genetec	netec Support for Pelco Forensic Search and Analytics Configuration with the Genetec plugin.					
Milestone Support for Pelco Forensic Search and Analytics Configuration with the Milestone plugin.							

Outline Dimensions

Short Bullet Camera

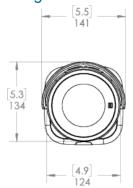


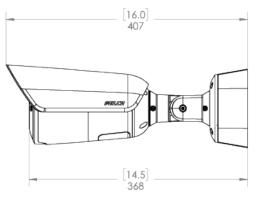


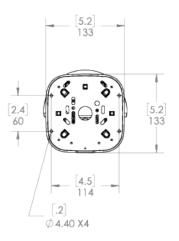


[X.X]	INCHES
х	MM

Long Bullet Camera



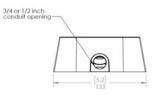




Junction Box







Ordering Information

Bullet Camera

	MP	WDR	SureVision		IR	Applytics	Smart		Seamless
Model	1	1	Technology	Lens	1	Analytics	Compression	Microphone	Failover
SRXE4-2V12-EBT-IR1	2.0	√	√	2.8 - 12 mm	\checkmark	\checkmark	√	\checkmark	
SRXE4-2X33-EBT-IR1	2.0	√	\checkmark	4.5 - 148.5 mm	\checkmark	\checkmark	\checkmark	\checkmark	
SRXE4-4V9-EBT-IR1	4.0	~	\checkmark	4.4 - 9.3 mm	\checkmark	\checkmark	\checkmark	\checkmark	
SRXE4-4X31-EBT-IR1	4.0	~	\checkmark	6.9 - 214.6 mm	\checkmark	\checkmark	\checkmark	\checkmark	
SRXE4-6V9-EBT-IR1	6.0	√	\checkmark	4.4 - 9.3 mm	\checkmark	\checkmark	\checkmark	\checkmark	
SRXE4-6X31-EBT-IR1	6.0	~	\checkmark	6.9 - 214.6 mm	\checkmark	\checkmark	\checkmark	\checkmark	
SRXE4-8V9-EBT-IR1	8.0	√	\checkmark	4.4 - 9.3 mm	\checkmark	\checkmark	\checkmark	\checkmark	
SRXE4-8X31-EBT-IR1	8.0	~	\checkmark	6.9 - 214.6 mm	\checkmark	\checkmark	\checkmark	\checkmark	
SRXE4P-4V9-EBT-IR1	4.0	√	\checkmark	4.4 - 9.3 mm	\checkmark	\checkmark	\checkmark		~
SRXE4P-4X31-EBT-IR1	4.0	~	\checkmark	6.9 - 214.6 mm	\checkmark	\checkmark	\checkmark		√
SRXE4P-8V9-EBT-IR1	8.0	~	\checkmark	4.4 - 9.3 mm	\checkmark	\checkmark	\checkmark		1
SRXE4P-8X31-EBT-IR1	8.0	√	\checkmark	6.9 - 214.6 mm	\checkmark	\checkmark	\checkmark		√

Bullet Camera Accessories

SRXE4-EBTSLD	Replacement BO1 bullet sunshield			
SRXE4-EBT2SLD	Replacement BO2 bullet sunshield			
CBLKIT-1011	JSB adapter cable, for use with USB-AC56 Wifi install kit			
USB-AC56-NA-MSI	JSB Wifi adapter install kit (North America)			
USB-AC56-EU-MSI	JSB Wifi adapter install kit (Europe)			
PLMT-1001	Pole mount adapter			
CRNMT-1001	Corner mount adapter			
CAM-FIPS	Camera license to enable FIPS cryptographic module.			

Support

Learn more and find additional documentation at <u>pelco.com</u> or email <u>support@pelco.com</u> for specific product support.





May 2024 | | Rev 4

© 2024, Motorola Solutions, Inc. All rights reserved. MOTOROLA, MOTO, MOTOROLA SOLUTIONS, and the Stylized M Logo are trademarks or registered trademarks of Motorola Trademark Holdings, LLC and are used under license. Pelco, the Pelco logo, and other trademarks associated with Pelco products referred to in this publication are trademarks of Pelco, Inc. or its affiliates. All other product names and services are the property of their respective companies. Product specifications and availability are subject to change without notice.